

# AB-2P AREA ADOPTED BY SUPPLEMENT PLAQUE

REFER TO PG's 6-66, 6-66.1, 6-66.2 OF THE APPENDIX FOR GRAPHIC DETAILS

#### COLORS

BORDER - BLACK (NON-REFL.)

BACKGROUND - WHITE (REFL.)

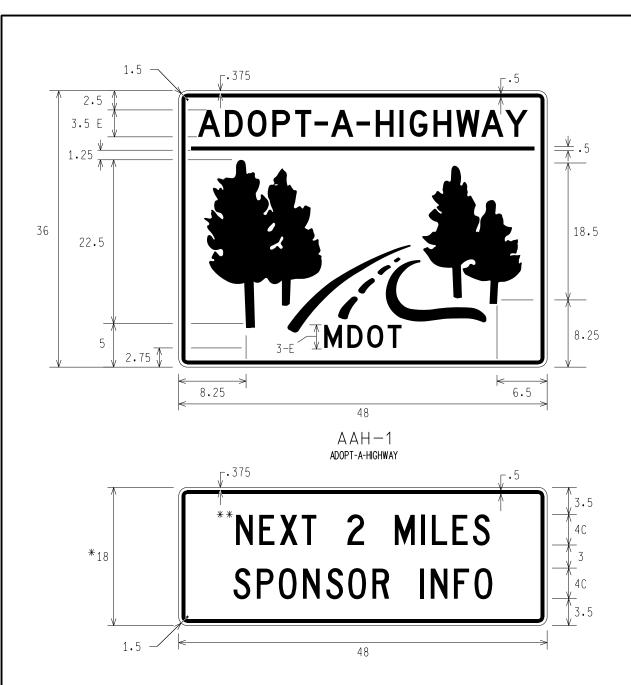
LEGENDS - BLACK (NON-REFL.)

TREES - GREEN (REFL.)

LOGO - STD 4 X 17 MDOT LOGO

CENTRALLY LOCATE ALL LEGENDS





 $^*AAH-2aP$ ADOPT-A-HIGHWAY SUPPLEMENT PLAQUE

REFER TO PG's 6-66, 6-66.1, 6-66.2 OF THE APPENDIX FOR GRAPHIC DETAILS

\* SIGN CODES: AAH-2aP 18" HEIGHT AAH-2bP 24" HEIGHT AAH-2cP 30" HEIGHT

**COLORS** 

BORDER - BLUE (REFL.)
BACKGROUND - WHITE (REFL.)

LEGENDS - ADOPT-A-HIGHWAY BLACK (NON-REFL.) - ALL OTHER LEGENDS BLUE (REFL.)

TREES - GREEN (NON-REFL.)
\*\* \* ALTERNATE LEGEND: RAMPS ADOPTED BY

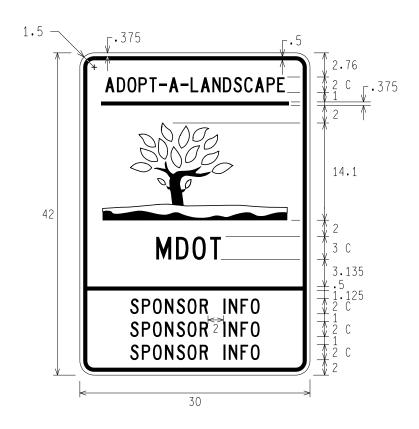
CENTRALLY LOCATE ALL LEGENDS

#### MDOT SUPPLIED SIGN, TYPE III



PW Reference Documents\Traffic Reference\Typicals\Develop\Sign\_StdHwySigns\_MDOT\aah\_01\_aah\_02p.dgn

REVISION DATE: 06/30/2020 NM | DRAWN BY: NM | CHECKED BY: MN




A A L

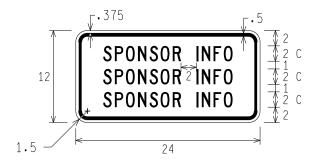
ADOPT-A-LANDSCAPE

REFER TO PG 6-66.3 OF THE APPENDIX FOR GRAPHIC DETAILS

BORDER - BROWN (REFL.)
BACKGROUND - WHITE (REFL.)
LEGENDS - BROWN (REFL.)
TREES - GREEN (REFL.)
CENTRALLY LOCATE ALL LEGENDS








## AAT-2P ADOPT-A-TRAIL SUPPLEMENT PLAQUE

REFER TO PG's 6-66, 6-66.1, 6-66.2 OF THE APPENDIX FOR GRAPHIC DETAILS

#### COLORS

BORDER - BROWN (REFL.)
BACKGROUND - WHITE (REFL.)
LEGENDS - BROWN (REFL.)
TREES - GREEN (REFL.)
CENTRALLY LOCATE ALL LEGENDS





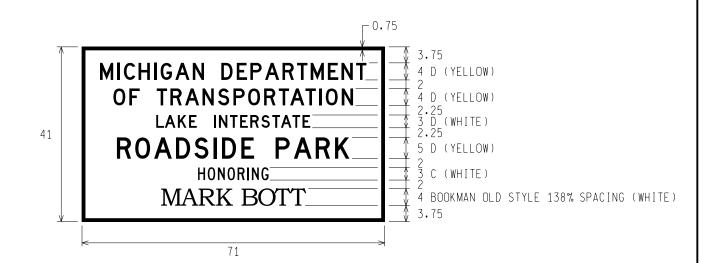
LEGEND - BLUE (REFL.) STRIPES - GREEN (REFL.) BACKGROUND - WHITE (REFL.) CENTRALLY LOCATE ALL LEGENDS

## MDOT SUPPLIED SIGN, TYPE III



 $PW \ \ Reference \ \ Documents \ \ Traffic \ \ Reference \ \ \ \ Develop \ \ Sign\_StdHwySigns\_MDOT \ \ capitol\_loop.dgn$ 

REVISION DATE: 06/30/2020 NM DRAWN BY: NM



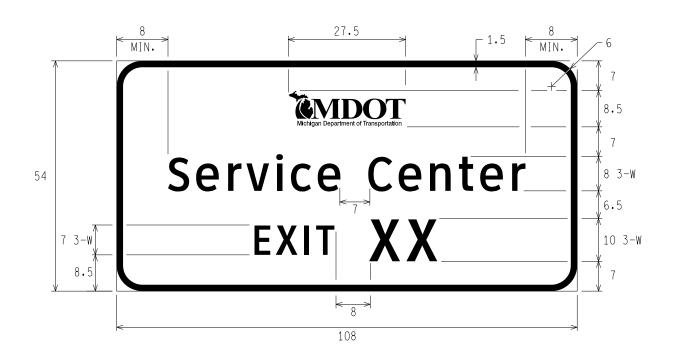
# D6-5 MDOT COMMEMORATIVE

#### COLORS

LEGEND - WHITE, YELLOW (REFL.)

BORDER - WHITE (REFL.)
BACKGROUND - BLUE (REFL.)
CENTRALLY LOCATE ALL LEGENDS





D13-6
MDOT SERVICE CENTER EXIT

COLORS

LEGEND AND BORDER - WHITE (REFL.)
BACKGROUND - GREEN (REFL.)

LOGO - STD 8.5 X 27.5 MDOT LOGO

CENTRALLY LOCATE ALL LEGENDS

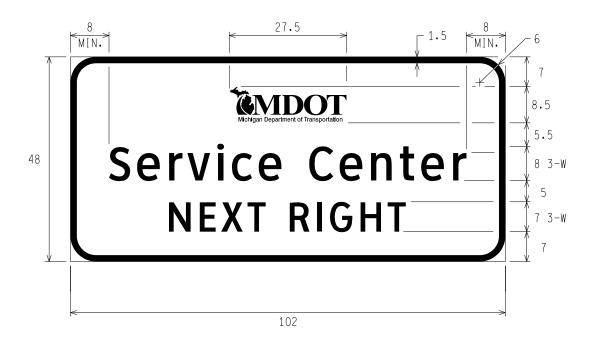
### MDOT SUPPLIED SIGN, TYPE I



PW Reference Documents\Traffic Reference\Typicals\Develop\Sign\_StdHwySigns\_MDOT\d13\_06.dgn

REVISION DATE: 06/30/2020 NM

DRAWN BY: NM



# D13-7 MDOT SERVICE CENTER NEXT RIGHT

#### COLORS

LEGEND AND BORDER - WHITE (REFL.)
BACKGROUND - GREEN (REFL.)

LOGO - STD 8.5 X 27.5 MDOT LOGO

CENTRALLY LOCATE ALL LEGENDS

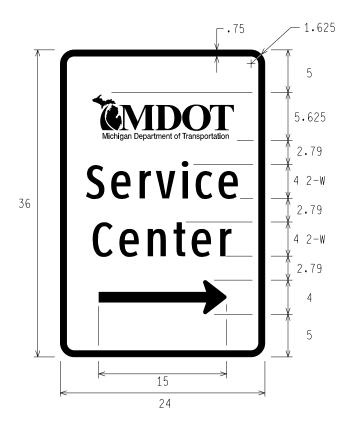
### MDOT SUPPLIED SIGN, TYPE II



PW Reference Documents\Traffic Reference\Typicals\Develop\Sign\_StdHwySigns\_MDOT\d13\_07.dgn

REVISION DATE: 06/30/2020 NM

DRAWN BY: NM



# D13-8 MDOT SERVICE CENTER ARROW

#### COLORS

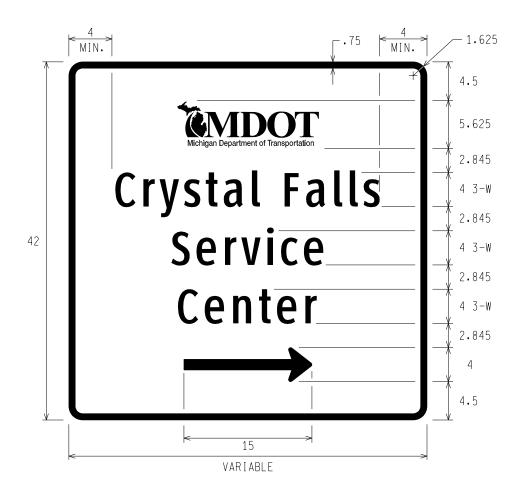
LEGEND AND BORDER - WHITE (REFL.)
BACKGROUND - GREEN (REFL.)

LOGO - STD 5.625 X 16.625 MDOT LOGO

CENTRALLY LOCATE ALL LEGENDS

SEE APPENDIX PAGE 6-3.93 FOR ARROW DETAILS





# $\begin{array}{c} \text{D}\,1\,3\,-9 \\ \text{MDOT LOCATION SERVICE CENTER ARROW} \end{array}$

#### COLORS

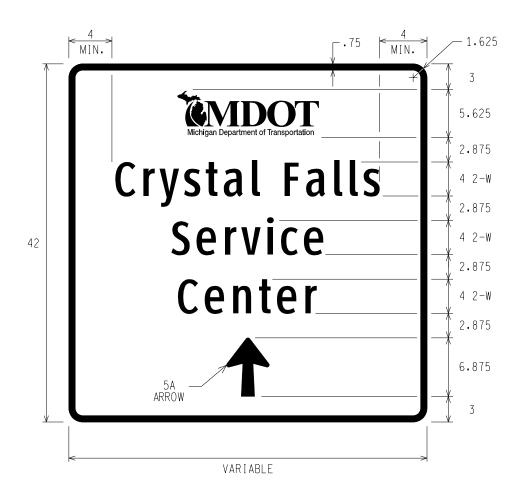
LEGEND AND BORDER - WHITE (REFL.)
BACKGROUND - GREEN (REFL.)

LOGO - STD 5.625 X 16.625 MDOT LOGO

CENTRALLY LOCATE ALL LEGENDS

SEE APPENDIX PAGE 6-3.93 FOR ARROW DETAILS





# D13-10MDOT LOCATION SERVICE CENTER UP ARROW

#### COLORS

LEGEND AND BORDER - WHITE (REFL.)
BACKGROUND - GREEN (REFL.)

LOGO - STD 5.625 X 16.625 MDOT LOGO

CENTRALLY LOCATE ALL LEGENDS

### MDOT SUPPLIED SIGN, TYPE V



PW Reference Documents\Traffic Reference\Typicals\Develop\Sign\_StdHwySigns\_MDOT\d13-10.dgn

REVISION DATE: 06/30/2020 NM

DRAWN BY: NM

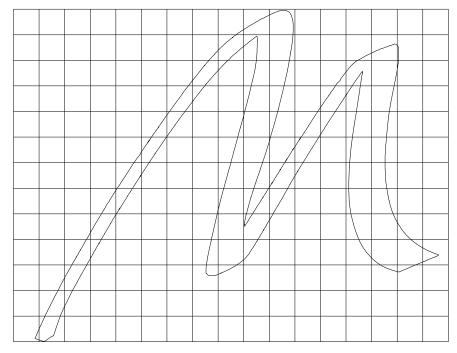


I2-5 WELCOME TO PURE MICHIGAN

SIGN	DIMENSIONS (INCHES)								
SIGN	А	В	С	D	E	F	G	Н	
NON-FREEWAY	96	48	8.5	5 3-W	12.5	7 3-W	20	15	
FREEWAY	228	78	8	8 5-W	23	16 5-W 80%	50	23	

LEGEND - WHITE (REFL.)
M - LIGHT BLUE (REFL.)
BACKGROUND - BLUE (REFL.)

NON-FREEWAY: MDOT SUPPLIED SIGN, TYPE II FREEWAY: MDOT SUPPLIED SIGN, TYPE I




Michigan Department of Transportation
Traffic and Safety

PW Reference Documents\Traffic Reference\Typicals\Develop\Sign\_StdHwySigns\_MDOT\i02-05.dgn

REVISION DATE: 06/30/2020 NM

DRAWN BY: NM



I9-1 MDOT GARAGE (2 LINES)

#### **COLORS**

LEGEND AND BORDER - WHITE (REFL.)
BACKGROUND - GREEN (REFL.)

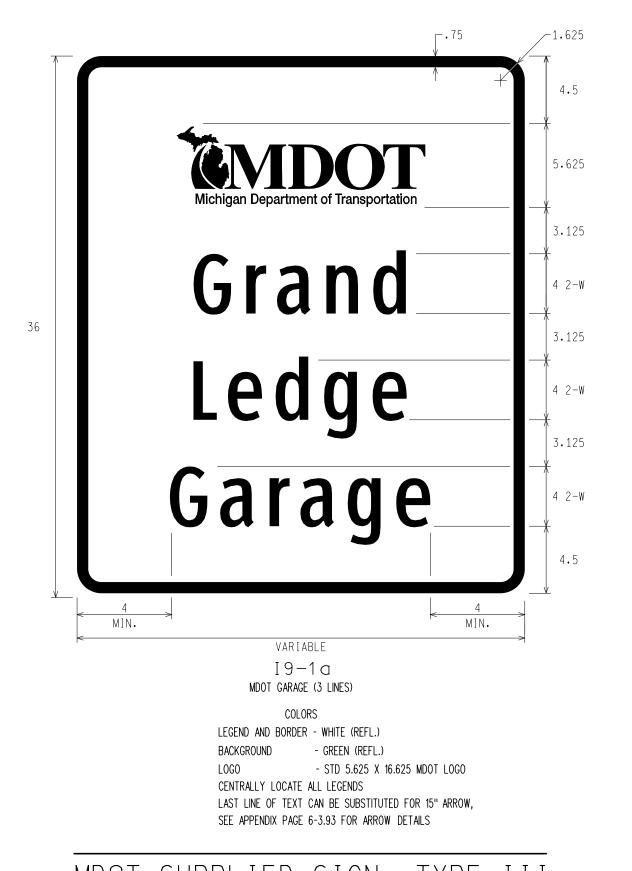
LOGO - STD 5.625 X 16.625 MDOT LOGO

CENTRALLY LOCATE ALL LEGENDS

LAST LINE OF TEXT CAN BE SUBSTITUTED FOR 15" ARROW,

SEE APPENDIX PAGE 6-3.93 FOR ARROW DETAILS





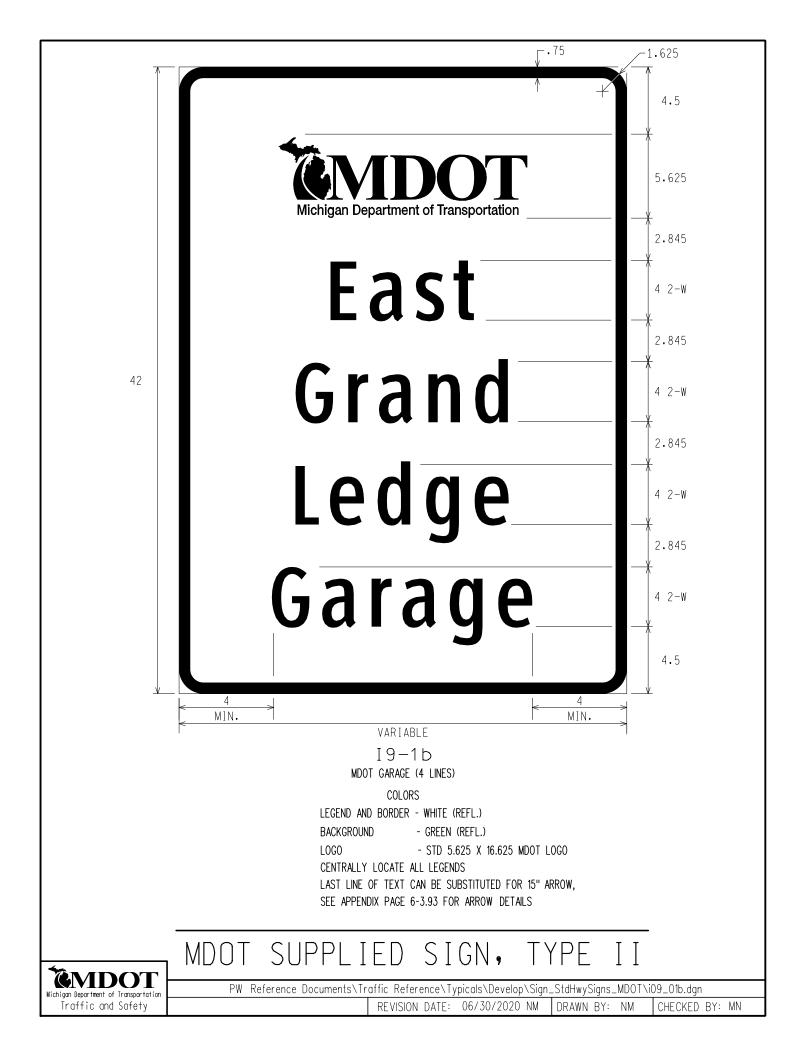
MDOT SUPPLIED SIGN, TYPE III




PW Reference Documents\Traffic Reference\Typicals\Develop\Sign\_StdHwySigns\_MDOT\i09\_01a.dgn

REVISION DATE: 06/30/2020 NM

DRAWN BY: NM





I9-1c michigan dept of transportation garage

NOTE: THE THIRD LINE OF LEGEND WILL VARY ACCORDING TO TYPE OF FACILITY.

**COLORS** 

LEGEND AND BORDER - WHITE (REFL.)
BACKGROUND - GREEN (REFL.)
CENTRALLY LOCATE ALL LEGENDS





I10-1STATE POLICE POST

COLORS

LEGEND AND BORDER - GOLD (REFL.) BACKGROUND - BLUE (REFL.) CENTRALLY LOCATE ALL LEGENDS





I 10-2
COUNTY SHERIFF

LINES 1 AND 2, STAR SYMBOL, AND BORDER - WHITE (REFL.)
LEGEND IN STAR - BLACK (NON-REFL.)
BACKGROUND - BROWN (REFL.)

COLORS

## MDOT SUPPLIED SIGN, TYPE II



Wichigan Department of Transportation
Traffic and Safety

PW Reference Documents\Traffic Reference\Typicals\Develop\Sign\_StdHwySigns\_MDOT\i10\_02.dgn

REVISION DATE: 06/30/2020 NM DRAWN BY: NM



I13-1b CLICK IT OR TICKET DAY & NIGHT

DIMENSIONS (INCHES)										
Α	В	С	D	Е	F					
24	21	1.5	.5	.375	1.5					
36	31	2.5	.875	.625	1.625					

LEGEND "CLICK IT OR TICKET" - BLACK (NON-REFL.) ON YELLOW (REFL.)

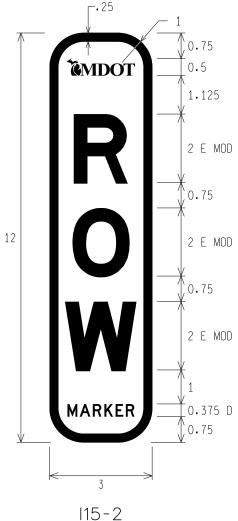
LEGEND "DAY & NIGHT" - YELLOW (REFL.) ON BLACK (NON-REFL.) BACKGROUND

BACKGROUND - WHITE (REFL.) BORDER - BLACK (NON-REFL.) OUTSIDE DIAMETER CIRCLE - RED (REFL.)





I 13-15 GRID CLICK IT OR TICKET DAY & NIGHT GRID



115-2 MDOT RIGHT-OF-WAY MARKER

#### COLORS

LEGEND AND BORDER - WHITE (REFL.)

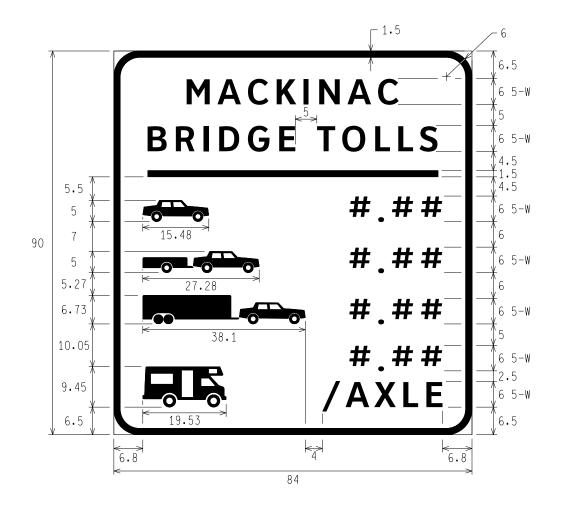
BACKGROUND - GREEN (REFL.)

LOGO - STD 0.5 X 1.6 MDOT LOGO

CENTRALLY LOCATE ALL LEGENDS

## MDOT SUPPLIED SIGN, TYPE III





117-1 BRIDGE TOLLS

LEGEND AND BORDER - WHITE (REFL.)

BACKGROUND - BLUE (REFL.)

SEE APPENDIX PAGE 6-19.1 FOR CAR SYMBOL

SEE APPENDIX PAGE 6-19.2 FOR CAR WITH TRAILER SYMBOL

SEE APPENDIX PAGE 6-19.3 FOR CAR WITH LONG TRAILER SYMBOL

SEE APPENDIX PAGE 6-19.4 FOR MOTORHOME/RV SYMBOL





LECT LAKE ERIE CIRCLE TOUR

COLORS

LEGEND AND BORDER - WHITE (REFL.) BACKGROUND - GREEN (REFL.) CENTRALLY LOCATE ALL LEGENDS





LHCT LAKE HURON CIRCLE TOUR

COLORS

LEGEND AND BORDER - WHITE (REFL.) BACKGROUND - GREEN (REFL.) CENTRALLY LOCATE ALL LEGENDS





LMCT LAKE MICHIGAN CIRCLE TOUR

COLORS

LEGEND AND BORDER - WHITE (REFL.) BACKGROUND - GREEN (REFL.) CENTRALLY LOCATE ALL LEGENDS

### MDOT SUPPLIED SIGN, TYPE III



REVISION DATE: 04/15/2021 NJM DRAWN BY: NJM



LSCT
LAKE SUPERIOR CIRCLE TOUR

COLORS

LEGEND AND BORDER - WHITE (REFL.)
BACKGROUND - GREEN (REFL.)
CENTRALLY LOCATE ALL LEGENDS

### MDOT SUPPLIED SIGN, TYPE III



REVISION DATE: 04/15/2021 NJM

DRAWN BY: NJM



MI-BYWAY MICHIGAN BYWAY MARKER

COLORS

LEGEND AND BORDER - BLUE, GREEN, WHITE (REFL.) BLACK (NON-REFL.)
BACKGROUND - WHITE (REFL.)
CENTRALLY LOCATE ALL LEGENDS

